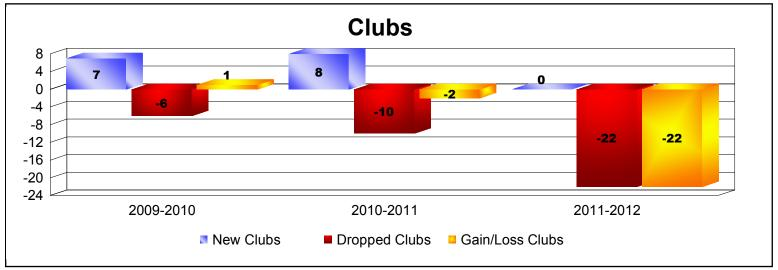
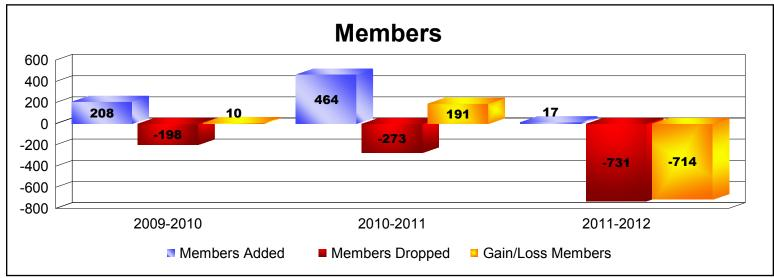
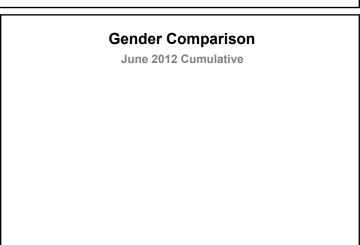
**Disbanded Districts**As of June 2012 Cumulative

Year	New Clubs	Dropped Clubs	Gain/ Loss Clubs	New Members	Charter Members	Reinstate Members	Transfer Members	Total Member Added	Total Members Dropped	Gain/ Loss Members
2009-2010	7	-6	1	36	172	0	0	208	-198	10
2010-2011	8	-10	-2	210	251	2	1	464	-273	191
2011-2012	0	-22	-22	14	0	2	1	17	-731	-714
Average	5	-13	-8	87	141	1	1	230	-401	-171









MBR0065 Page 1 of 1 9/2/2014 12:31:05PM